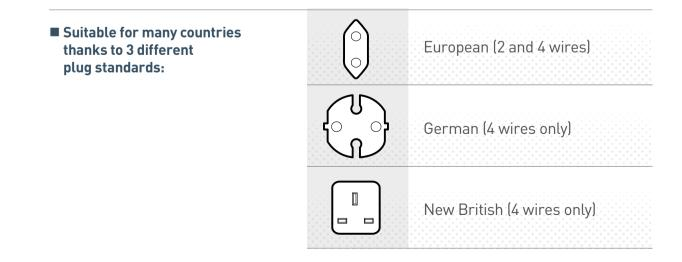
# BASIC AUDIO AND VIDEO KITS THE "PLUG-AND-PLAY" SOLUTION

- Easy installation via plug-in power connectors
- Direct connection between street panel and internal unit with one cable
- Additional internal units (max: 2)
- Door lock release key and intercom function





4

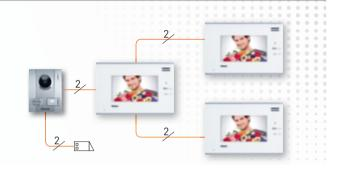
# 2-WIRE "VERY SIMPLE" SOLUTIONS

#### One-family hands-free video kits comprising:

- a wall-mounting metal street panel (rainshield included) equipped with a colour camera and a LED lamp for the illumination of the field of view.
- a video colour display internal unit (plug-in power supply included).

#### MAIN FEATURES:

- Easy, simple and quick installation
- Practical and functional: hands-free solutions enabling dialogue while moving freely
- High-resistant, waterproof metal street panels
- 2 non-polarized wires for an error-proof connection



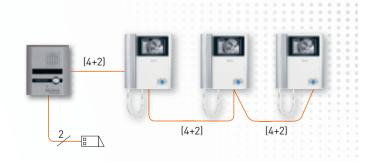
## 4-WIRE "COST-EFFICIENT" SOLUTIONS

#### One-family hands-free audio and video kits comprising:

- a wall-mounting metal street panel with LEDs for the illumination of the field of view
- a video colour display internal unit with integrated power supply (plug and cable supplied)
- a wall-mounting base (screws supplied)

#### MAIN FEATURES:

- Electrical door lock release function
- Plug&Play solution with plug-in power supply



### **L**legrand

# 2-WIRE SOLUTIONS

# CHOOSE YOUR KIT...

### 7" COLOUR TOUCH SCREEN VIDEO KITS



- 7" colour touch screen video kits
- SD memory card slot
- MP3 music melody
- Visitor face capture
- Digital photo frame function
- Double opening (door and gate)
- Glossy finish
- Black / white colour

### 7" COLOUR VIDEO KITS



- 7" colour video kits
- Double opening (door and gate)
- Glossy finish
- Black / white colour

### 3.5" COLOUR VIDEO KITS

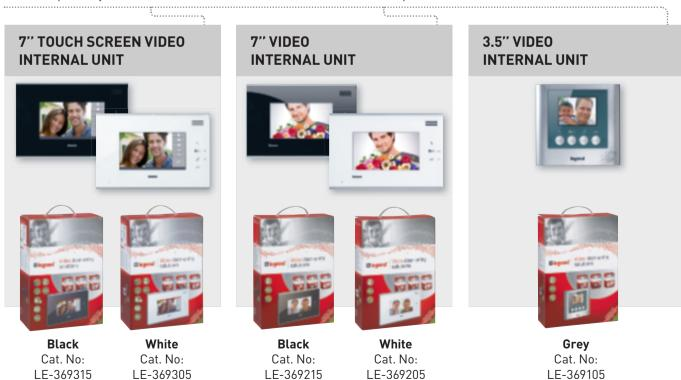


- 3.5" colour video kits
- Double opening (door and gate)
- Silver colour

<u>.....</u>

### AND EXPAND IT


Add up to 2 internal units and benefit from the audio intercom function. Total compatibility means internal units can be mixed and matched as required.



# **4-WIRE SOLUTIONS**

### CHOOSE YOUR KIT ...

### **COLOUR VIDEO KITS**





- 7" hands-free kit
- Electronic door lock release
- 3.5" handset kit
- Electronic door lock release

.....


### **AUDIO KITS**



- Slim street panel and audio handset with transformer equipped with plug (screws supplied)
- Electronic door lock release

### AND EXPAND IT UP TO 2 INTERNAL UNITS

All 4-wire kits can be expanded with up to three dedicated internal units.



### **L**legrand

### Colour video door entry kit

1 apartment - 2-wire





LE-369310 : Complete video kit - black

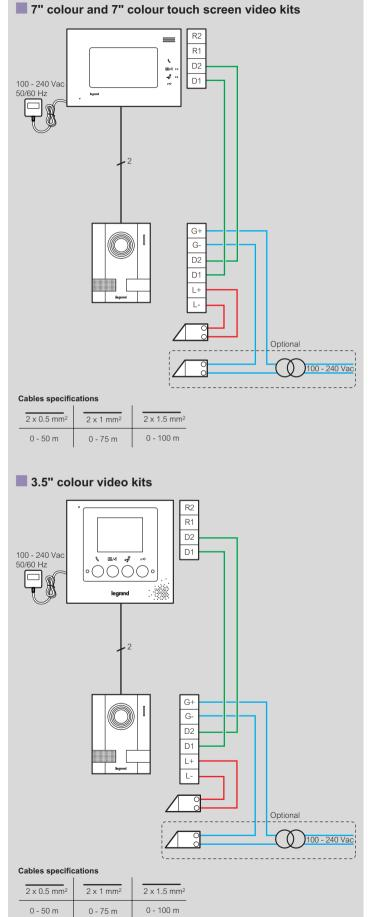
LE-369200 : Complete video kit - white

2-wire colour video hands-free kit with wall mounted surface-mounting street panel (with rainshield included) The kit can be expanded with up to 3 dedicated hands-free internal units

| Pack   | Cat.Nos                | 7" colour touch screen video kits   |
|--------|------------------------|---|
| 1      | LE-369300              | Complete video kits<br>Composition:<br>- 1 metal street panel (entrance) with colour camera<br>and LED for the illumination of the field of view<br>- 1 hands-free touch screen colour display 7" with<br>audio and picture memory, MP3 melodies and plug<br>in power supply included (Euro plug standard)<br>White |
| 1      | LE-369310              | Black   |
| 1<br>1 | LE-369305<br>LE-369315 |   |
|        |                        | 7" colour video kits  |
| 1      | LE-369200<br>LE-369210 |   |
| 1<br>1 | LE-369205<br>LE-369215 |   |
|        |                        | 3.5" colour video kit   |
| 1      | 1 = 000400             | Complete video kit<br>Composition:<br>- 1 metal street panel (entrance) with colour camera<br>and LED for the illumination of the field of view<br>- 1 hands-free colour display 3.5" with plug in power<br>supply included (Euro plug standard)  |
| 1      | LE-369100              | Grey<br>Additional video internal unit  |
| 1      | LE-369105              |   |
|        |                        |   |

### Colour video door entry kit

wiring diagrams



Colour video door entry kit

wiring diagrams

### Colour video door entry kit

1 apartment - 4-wire

#### Colour screen analog video kit - Hands-free \* Optional DC 15V DC 15V DC 15V VIDEO OUT R1 R2 R3 R4 L+ L-VIDEO OUT !\_ \_\_\_\_ P1 D1 LE-369083 : Complete video kit R2 -P2 = R3 — — R3 — — \_ 4- -\_ Surface-mounting street panel \_ \_ 4 wires (+ 2 to open the gate) The monitor allows surveillance and opening of the gate The system allows 2 additional monitors, with intercom function Pack Cat.Nos 7" colour video kits - hands-free ത German standard 1 LE-369080 Complete video kit Composition: 1 metal street panel (entrance) with LEDs 1 colour 7" monitor with integrated power supply and German standard plug and cable Colour screen analog video kit - with handset - 1 wall-mounting base - 1 set of screws for wall fixing \* Optional 100-240 Va (50/60 Hz) 100-240 Va (50/60 Hz) 100-240 Vac (50/60 Hz) 1 LE-369085 Additional video internal unit Te Ъ British standard LE-369083 Complete video kit 1 Composition: - 1 metal street panel (entrance) with LEDs - 1 colour 7" monitor with integrated power supply and British standard plug and cable гö гö ö - 1 wall-mounting base - 1 set of screws for wall fixing LE-369088 Additional video internal unit 1 **R**4 R3 R2 R1 3.5" colour video kits - with handset German standard \_ \_ LE-369070 Complete video kit 1 Composition: 1 metal street panel (entrance) with LEDs 1 colour 3.5" monitor with integrated power supply and German standard plug and cable 1 wall-mounting base 1 set of screws for wall fixing LE-369075 Additional video internal unit 1 **British standard** 1 LE-369073 Complete video kit Composition: 1 metal street panel (entrance) with LEDs 1 colour 3.5" monitor with integrated power supply and British standard plug and cable 1 wall-mounting base 1 set of screws for wall fixing LE-369078 Additional video internal unit

### **L**legrand

### Audio door entry kit with handset 1 apartment - 4-wire



LE-369000

Surface-mounting street panel 2-wires (+ 2 to open the gate) Opening of gate with handset The system allows 2 additional audio internal units Can be used as intercom within the house

| Pack | Cat.Nos   | German standard  |
|------|-----------|--|
| 1    |           | Complete audio kit<br>Composition:<br>- 1 slim street panel (entrance)<br>- 1 audio handset with transformer equipped with<br>German standard plug<br>- 1 set of screws for wall fixing<br>Additional audio internal unit with transformer |
| I    | LL-309003 | equipped with German standard plug   |
|      |           | British standard   |
| 1    | LE-369003 | Complete audio kit<br>Composition:<br>- 1 slim street panel (entrance)<br>- 1 audio handset with transformer equipped with<br>British standard plug  |
| 1    | LE-369008 | - 1 set of screws for wall fixing<br>Additional audio internal unit with transformer<br>equipped with British standard plug  |

# Audio door entry kit with handset wiring diagram

